Chemical industries are increasingly looking to make use of recycled materials.

Why do you think this is so?

Use the **clues below** about **waste disposal** to fill in the names of the countries.

Greece landfills almost 90%.

The Netherlands and Austria recycle around 60%.

Germany and **Portugal** incinerate about 23%.

Belgium and **Germany** recycle about half.

Denmark and **the Netherlands** make almost no use of landfill.

Sweden recycles more than **Luxembourg**.

Belgium, **Sweden**, **Germany** and **Luxembourg** landfill less than a quarter.

Portugal makes the least use of recycling.

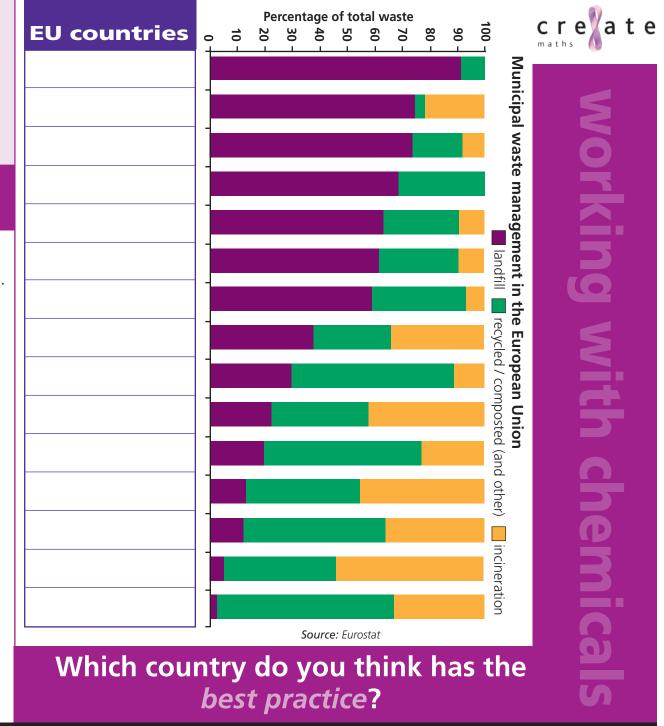
The UK landfills nearly three quarters.

Sweden incinerates about 50%.

Ireland doesn't incinerate.

Finland and **Italy** are very similar but **Finland** uses a little more landfill.

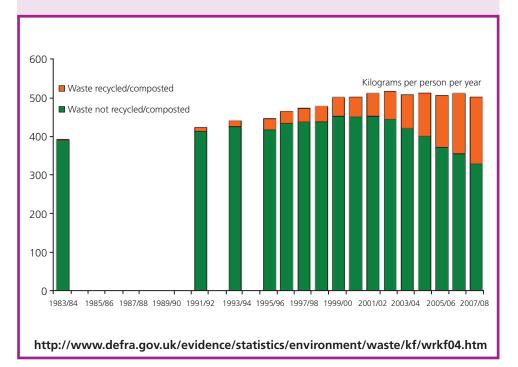
Spain landfills 60%.



Waste management

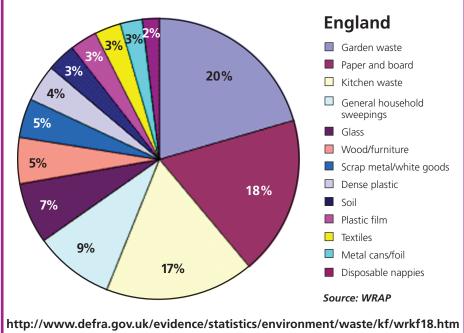
Getting rid of waste worksheet

Household waste and recycling 1983/4 – 2007/8 UK



Composition of household waste





The graph shows two positive trends in waste management. **What are they?** What **percentage** of **household waste** was recycled in 2007/8?



Find out what sorts of **household** waste are easy to recycle?

What percentage is this of the total?



Use the information from the graphs to produce a poster encouraging recycling.

Teacher notes



Working with chemicals: Waste management

Description

This topic works with government statistics to raise issues about waste recycling. It would work well as a cross curricular topic working with science colleagues to understand both the chemical and the energy issues involved in waste disposal.

Activity 1: Getting rid of waste

Activity 2: Changing UK habits

The worksheet Getting rid of waste presents data from 15 EU countries. The task is to use the clues to identify which country is which. Some clues lead to immediate identification whereas others need to be used in conjunction with information contained in different clues. Pupils will notice that different countries have very different patterns of waste disposal, some much greener than others.



This sets the frame for Changing UK habits. Here information related to the UK and England is presented and pupils are asked to produce a poster, based on the graphical information available, which encourages recycling. Pupils will need to know about the hazards associated with landfill, the energy loss associated with incineration and the benefits associated with recycling, re-using and composting. Recycling saves more energy than incineration yields and there are problems of toxicity and of methane production associated with biodegradable waste in landfill. Composting keeps biodegradable waste relatively benign.

Further information about waste and its disposal is readily available on the Internet.



The Mathematics

In this topic pupils read and interpret statistical data portrayed graphically through the use of bar charts and pie charts.